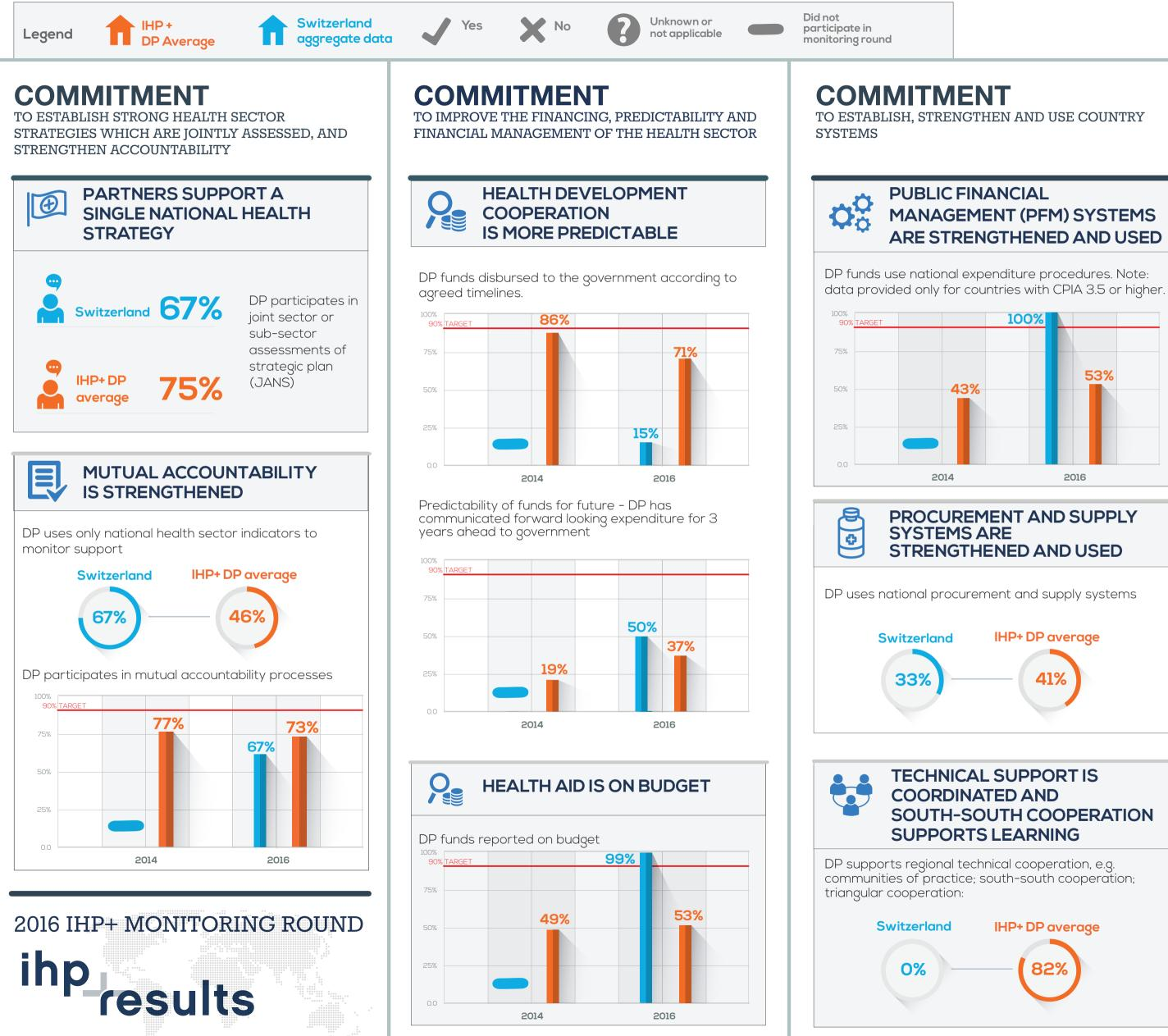
Development partner (DP) visual aid: SWITZERLAND

The 8 Effective Development Cooperation (EDC) practices in health are captured in 4 commitments. The first three commitments present the performance of the DPs against 6 EDC practices. The fourth commitment regards DP support to civil society and private sector.

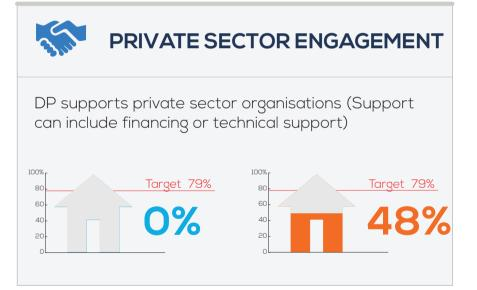




COMMITMENT

TO CREATE AN ENABLING ENVIRONMENT FOR CIVIL SOCIETY ORGANISATIONS AND PRIVATE SECTOR PARTICIPATION IN THE HEALTH SECTOR





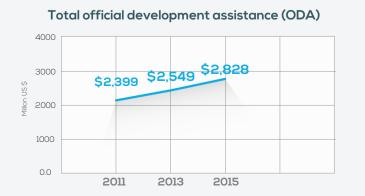
HOW TO READ THE **PERFORMANCE PROFILE**

All data presented on this visual aid are self-reported by the development partner (DP), or provided by the ministry of health (MoH), the civil society organizations (CSOs) and private sector (PS) representatives in the 3 countries for which the DP reported (see list of countries at the back). All data provided by government, CSOs and PS have in principle been validated by MoH. Where possible, trends in performance are documented over the last 2 monitoring rounds (2014 and 2016). For complementary information such as the Country 2016 monitoring report please visit www.internationalhealthpartnership.net.

Unpacking country-level performance for Switzerland

L	_egend	Target acheived or exceeded	Progress but not ye	made, et on target	No or 0%	2 Unknown	N/A Not applicable	Did not participat monitorin
					CHAD	MOLAMBIQUE	my AnnAR	
_						×	*	
USE OF M&E			2016	\bigcirc	\bigcirc	×		
PARTICIPATION IN MA PROCESSES 2016				2016	\bigcirc	\bigcirc	×	
			2014	Θ	Θ	Θ		
% OF FUNDS DISBURSED Target: 90%			2016	9%	100%	55%		
FORWARD LOOKING EXP		2014	Θ	Θ	Θ			
		2016	×	\bigcirc	?			
_			2014	Θ	0	Θ		
AID ON BUDGET Target: 85%		2016	100%	100%	×			
_				2014	Θ	Θ	Θ	
USE OF PFM Target: 80%		2016	N/A	100%	N/A			
PROCUREMENT TECHNICAL ASSISTANCE			2016	×	\bigcirc	×		
			2016	×	×	×		
CSO SUPPORT				2014	Θ	Θ	Θ	
		2016	\bigcirc	\bigcirc	×			
F	PS SUPPO	RT		2016	×	×	×	

DEVELOPMENT ASSISTANCE FOR HEALTH (DAH)



ODA as % of GDP 0.46% 2011 0.46% 2013 0.52% 2015

Percentage of ODA for health

2011 3%		100
2013 4%	50	100
2015 4%		100



Percentage o	of ODA health by modality	
PROJECT FUNDING	59%	
POOLED FUND CONTRIBUTIONS	1%	2016 IHP+ MONITORING ROUND
SECTOR BUDGET SUPPORT	21%	ihp .
MULTI & BI FUNDING	3%	' results
OTHER	16%	